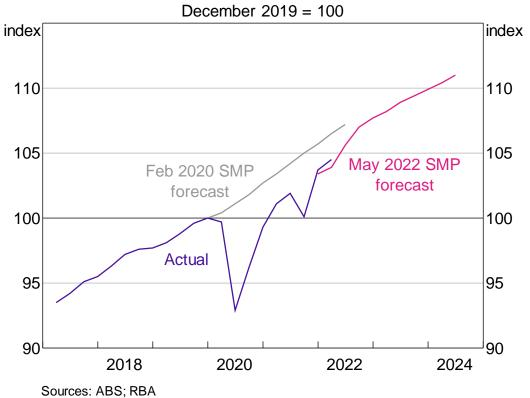


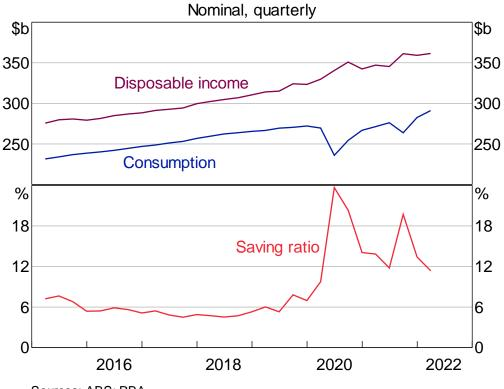
# An Economic Update Luci Ellis (Assistant Governor, Economic Group)

Education

GDP

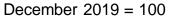


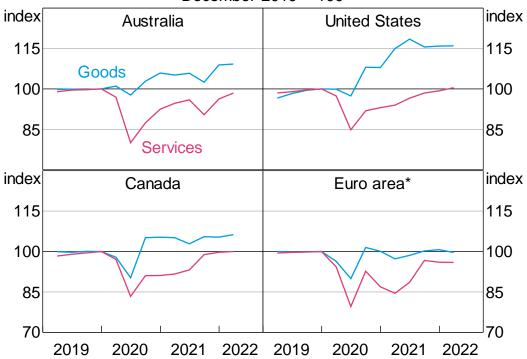
# **Household Consumption and Income**



Sources: ABS; RBA

# **Household Consumption**



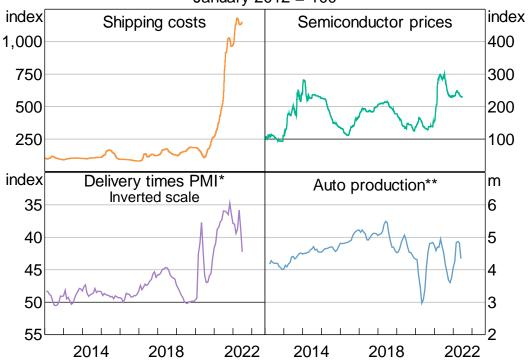


\* GDP-weighted average of Germany, France and Italy.

Sources: RBA; Refinitiv

#### **Supply Indicators**

January 2012 = 100

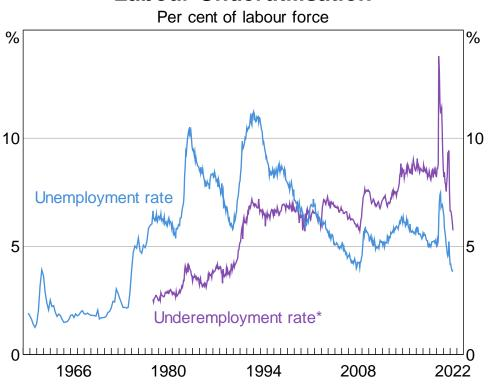


- \* Purchasing Managers' Index.
- \*\* Top five producing countries; three-month moving average.

Sources: IHS Markit; RBA; Refinitiv



#### **Labour Underutilisation**



\* Employed persons who would like and are available to work additional hours.

Source: ABS

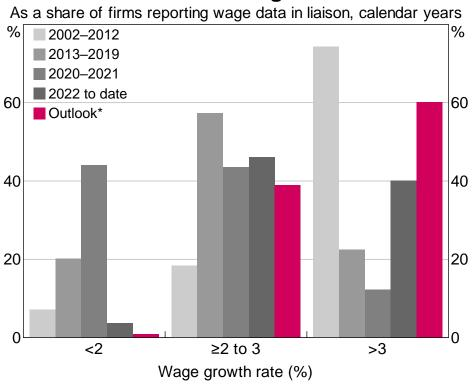




\* Total hourly rates of pay excluding bonuses and commissions.

Source: ABS

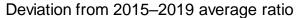
#### **Distribution of Wages Growth**

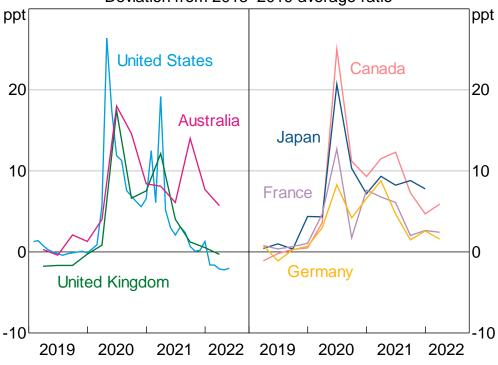


Expectations for the year ahead for firms reporting in the March and June quarters of 2022.

Source: RBA

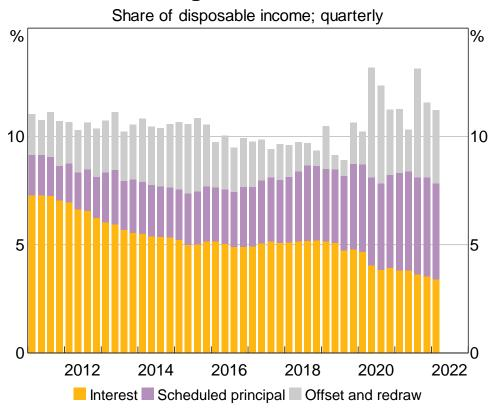
#### **Household Saving Ratio**





Sources: ABS; Cabinet Office Japan; RBA; Refinitiv

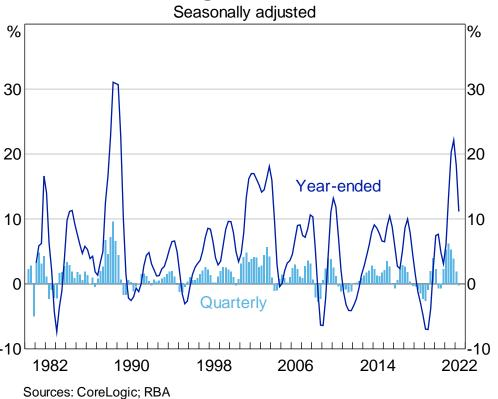
## Flows into Housing Loan and Offset Accounts\*



<sup>\*</sup> Seasonally adjusted and break-adjusted.

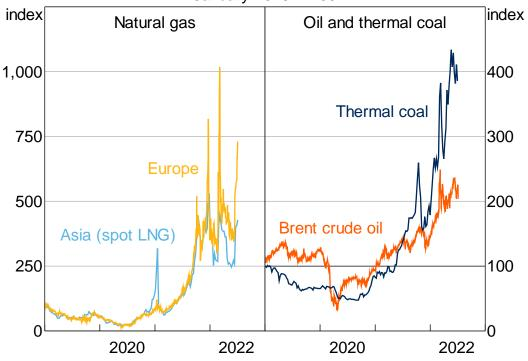
Sources: ABS; APRA; RBA

# **Housing Price Growth**



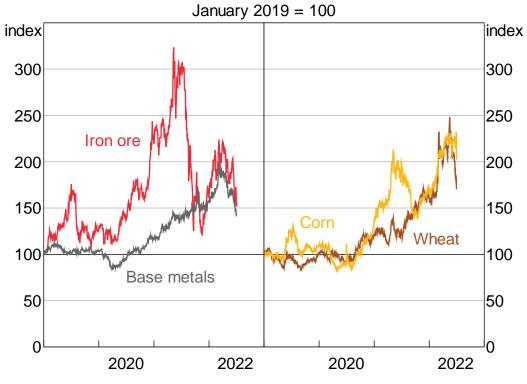
## **Energy Prices**





Sources: Bloomberg; McCloskey by OPIS; RBA; Refinitiv

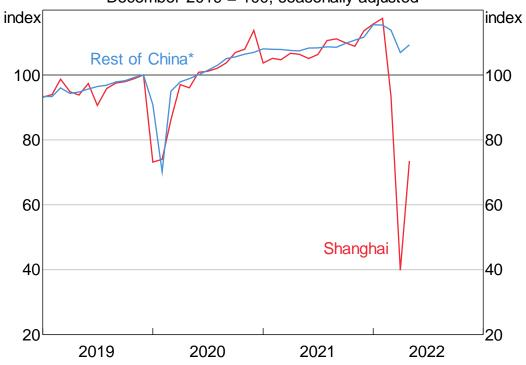
# **Non-energy Commodity Prices**



Sources: Bloomberg; RBA; Refinitiv

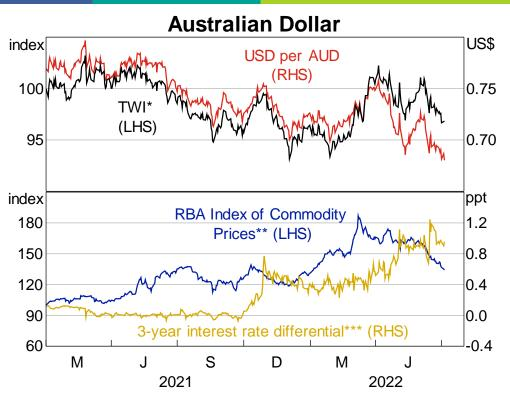
#### **China – Industrial Production**

December 2019 = 100, seasonally adjusted



\* GDP weighted.

Sources: CEIC Data; RBA

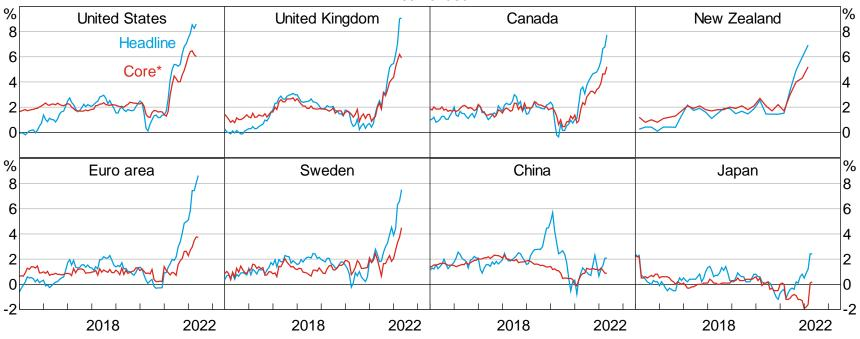


- \* Trade-weighted index, indexed to 1 January 2021 = 100.
- \*\* Indexed to 1 January 2021 = 100.
- \*\*\* Australian sovereign yield less yields of the United States, Japan and Germany, weighted by GDP.

Sources: Bloomberg; RBA; Yieldbroker

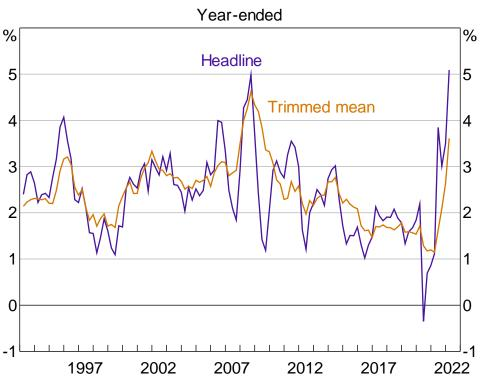
#### **Consumer Price Inflation**

Year-ended



<sup>\*</sup> Core measure excludes food and energy for all economies except New Zealand, where a trimmed mean has been used. Sources: CEIC Data; RBA; Refinitiv

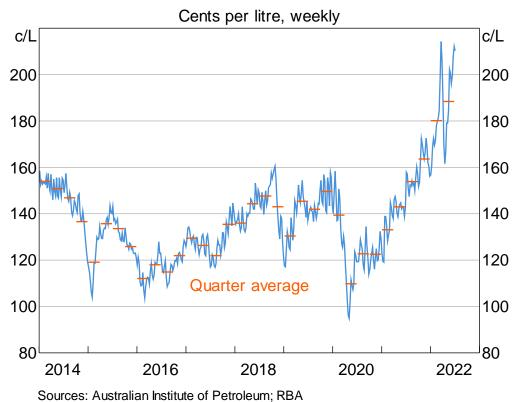
#### **Consumer Price Inflation\***



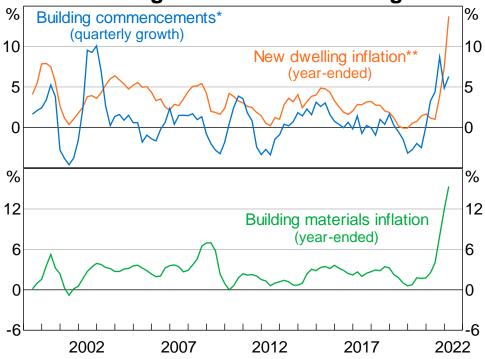
\* Excludes interest charges prior to the September quarter of 1998; adjusted for the tax changes of 1999–2000.

Sources: ABS; RBA

#### **Unleaded Petrol Prices**

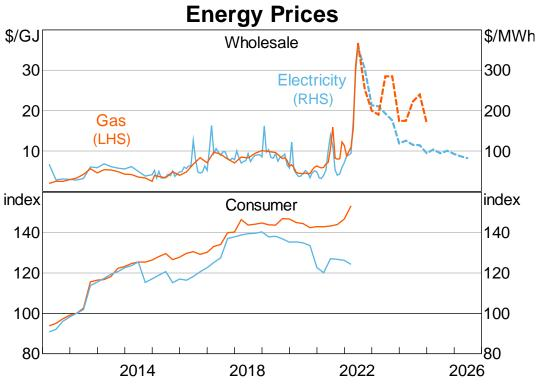




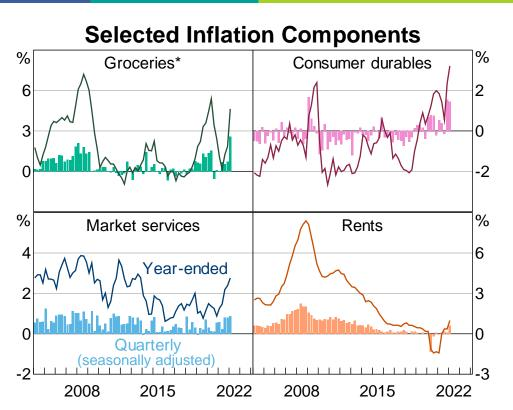


- \* Six-quarter average lagged by one quarter.
- \*\* Adjusted for the tax changes of 1999–2000.

Sources: ABS; RBA

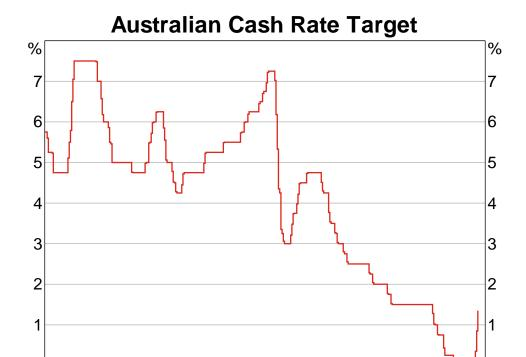


Sources: ABS; AEMO; ASX; RBA



\* Excluding fruit and vegetables.

Sources: ABS; RBA



Source: RBA